





**USD/VND** 

**EUR/VND** 

CNY/VND

**VN30** 

HNX

**VIETNAM STOCK MARKET** 

SECURITIES			
GLOBAL MARKET		1D	YTD
DJI	27,500.89	-2.25%	-3.64%
S&P500	3,331.84	-2.78%	3.13%
NASDAQ	10,847.69	-4.11%	20.90%
VIX	31.46	2.31%	
FTSE 100	5,930.30	-0.12%	-21.37%
DAX	12,968.33	-1.01%	-2.12%
CAC40	4,973.52	-1.59%	-16.80%
Nikkei	23,274.13	0.80%	-1.62%
Shanghai	3,316.42	0.72%	7.54%
Kospi	2,401.91	0.74%	9.29%
Hang Seng	24,624.34	0.14%	-13.45%
STI (Singapore)	2,511.21	0.00%	-22.08%
SET (Thailand)	1,293.80	-1.38%	-19.03%
Crude oil (\$/barrel)	36.66	-6.53%	-39.65%
Gold (\$/ounce)	1,936.85	-0.01%	27.62%
VIETNAM ECONOMY		1D (bps)	YTD (bps)
Vnibor	0.15%	-1	-128
Deposit interest 12M	6.00%	0	-50
5 year-Gov. Bond	1.75%	2	-224
10 year-Gov. Bond	2.81%	5	-189

S&P 500 futures fell amid concern progress at AstraZeneca Plc has stalled in the hunt for a coronavirus vaccine. The U.S. benchmark closed almost 3% lower Tuesday, and the Nasdag 100 almost 5% as the selloff in U.S. technology shares picked up steam. Investors fled the high flyers that fueled a historic rally with Tesla suffering the worst rout in its history.

Asian stocks opened lower and U.S. futures retreated amid worries that a Covid-19 vaccine could be delayed and concern about equity valuations. The dollar and Treasuries extended gains.

Meantime, Brent crude tumbled below \$40 for the first time since June as a stalling consumption recovery in Asia and increased supply from OPEC+ signaled a bleak short-term outlook.

As of August 20, 2020, the total newly registered, adjusted and contributed capital and purchased shares of foreign investors in Vietnam reached 19.54 billion USD, equaling 86.3% of the same period in 2019. Out of 59 foreign-invested provinces in the first 8 months of the year,

Bac Lieu ranked first with a large project with investment capital of 4 billion USD, accounting for 20.5% of total registered investment capital.

**VN-INDEX** 890.14 0.21% -7.37% 827.57 0.39% -5.86% 124.80 -0.50% 21.74% **UPCOM** 4.01% 58.82 0.31% Net Foreign buy (B) -427.24

23,267

28,019

3,417

0.02%

-0.20%

-0.12%

**1D** 

0.16%

5.33%

0.62%

YTD

Total trading value (B) 6.410.59 -24 90% 83 16%

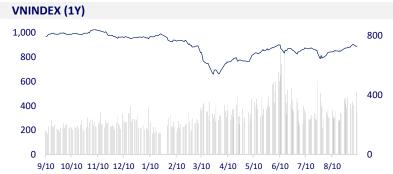
Total trading value (b)	0,410.55	24.5070	03.1070
ETF & DERIVATIVES		1D	YTD
FUESSV50	12,200	0.00%	-3.56%
E1VFVN30	13,970	-0.21%	-5.35%
VN30F2103	820.1	1.00%	
VN30F2012	820.0	0.51%	
VN30F2010	827.0	0.87%	
VN30F2009	829.5	0.95%	

Foreign investors continued to be net sellers with a total value of over 427 billion. In which, net selling focused on VIC, VNM, HPG on HOSE. VCS, TIG, VCG were the most net bought stocks on HNX. . Healthcare and retail were the highest growth sectors today.

# **CHANGE IN PRICE BY SECTOR**







### **EVENT CALENDER**

Ticker	<b>Ex-right Date</b>	Last register Date	Exercise Date	Туре	Rate	Value
LCG	9/9/2020	9/10/2020		Stock	100:12	
SJE	9/9/2020	9/10/2020	12/18/2020	Cash & Stock	10:2	1,000
HAD	9/10/2020	9/11/2020	9/25/2020	Cash		500
PMP	9/14/2020	9/15/2020	9/30/2020	Cash		780
SGN	9/14/2020	9/15/2020	9/29/2020	Cash		2,000
AAA	9/14/2020	9/15/2020	9/24/2020	Cash		500
HJS	9/14/2020	9/15/2020		Cash		600
DIMETREE CECURITIES OF						

### SELECTED NEWS

- Interest rates from now to the end of the year may continue to decrease slightly
- Many BOT projects are seeing a sharp decrease in revenue but are not allowed to increase fees according to the roadmap or support from government.
- World gold flourishes, up to the highest level in nearly a week, to \$ 1,943.20/oz
- Malaysia Bans Citizens of U.S., U.K. and Other Hotspots as Virus Cases Rise.
- U.S.-China Showdown Over Big Data to Leave Decades-Long Impact
- AstraZeneca Pauses Vaccine Trial After Unexplained Illness.

	Close	1D	5D	Buying vol.	Selling vol.	Content
VCB	82,500	-1.32%	-0.60%	3,077,490	2,916,770	- It is expected to increase the deposit insurance amount from VND 75
BID	40,850	0.62%	-1.33%	2,855,440	2,167,410	million to VND 125 million, then the percentage of depositors fully
CTG	25,550	2.20%	-2.29%	12,857,190	9,547,460	insured in Vietnam will reach 90.94%, within the recommended range
TCB	21,500	1.42%	-0.92%	3,394,230	4,694,390	of the Insurance Association International deposit (IADI) from 90-95%.
VPB	22,900	1.78%	-2.14%	10,726,760	8,189,240	- While USD rose again due to FED's monetary policy. The State Bank's
MBB	17,800	0.56%	-1.66%	8,839,880	6,604,120	intervention to increase foreign exchange reserves and decrease the
HDB	29,400	0.68%	3.16%	2,052,190	1,772,560	VND will face challenges, as the US Treasury Department assessed VND to be 4.7% lower than USD last week.
EIB	17,100	1.18%	-0.58%	741,380	819,310	to be 4.7% lower than OSD last week.
STB	11,250	0.45%	-0.44%	12,729,610	13,264,840	
NVL	62,700	-0.16%	-0.48%	2,934,180	3,822,700	- KDH: Listed more than 34 million additional shares from 09/10.
TCH	20,850	-0.24%	0.00%	6,859,530	8,488,820	- ROS: HOSE has just issued a reminder document for delayed
KDH	24,350	0.00%	-0.41%	876,760	1,073,480	disclosure of information about tax penalties and changes of people in
ROS	2,190	-0.45%	-2.67%	11,958,760	13,805,840	charge of tax penalties.
GAS	72,000	0.00%	-4.51%	1,348,080	1,036,640	- WTI oil plummeted 8%, the lowest level since June, after Saudi Arabia
POW	10,050	0.00%	0.00%	9,964,890	8,801,450	cut official selling price and the number of corona virus infections
PLX	51,200	0.20%	-1.35%	2,920,520	2,289,260	recovered in some countries.
VIC	90,500	-1.09%	-2.37%	1,244,140	1,057,160	- VHM: SSI issues secured warrants with the underlying asset, the VHM.
VHM	78,500	-0.76%	-0.25%	3,020,060	3,066,850	
VRE	28,300	2.17%	3.85%	5,914,290	4,680,730	
VNM	124,200	-1.43%	0.81%	3,092,360	3,256,480	
SAB	191,200	-0.52%	0.63%	235,820	166,970	
MSN	54,800	0.37%	0.37%	2,705,120	2,921,950	
SBT	14,100	1.08%	-3.42%	6,373,830	4,984,170	
VJC	106,800	-0.19%	1.23%	617,670	743,490	- FPT: Tundra Vietnam Fund transferred more than 1.1 million shares to
FPT	49,500	2.06%	-0.80%	3,477,740	2,753,500	two other foreign funds. The Vice Chairman of the Board of Directors
MWG	93,100	3.10%	-0.75%	2,467,920	1,490,090	sold 2.3 million shares.
PNJ	59,800	1.53%	-1.97%	1,023,730	860,680	- SSI: Sold more than 3 million ELC shares since the beginning of the
REE	36,700	0.27%	-0.81%	507,580	429,470	year to restructure the portfolio.
SSI	15,800	2.93%	4.64%	15,502,360	11,335,590	
HPG	24,650	0.61%	-0.60%	21,566,260	19,701,810	

# Top most traded tickers (Volume - in million)

# 12.58 12.27 10.20 8.28 7.52 7.47 7.40 7.02 6.83 6.01

HAG

TCB

HSG

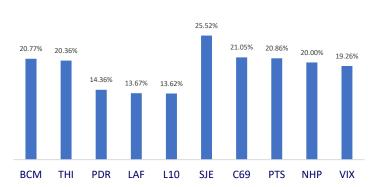
SSI

STB

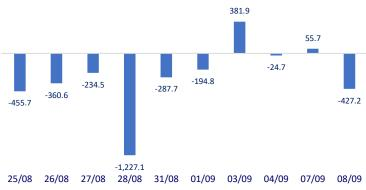
Top increases in 3 consecutive sessions

GEX

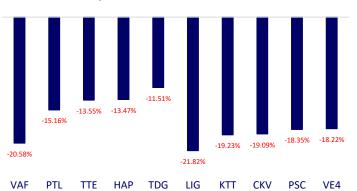
LPB



# Foreign net flow 10 nearest sessions (Billion VND)



Top decreases in 3 consecutive sessions



HPG

ACB

HQC