

11/17/2020



UPCOM

Net Foreign buy (B)

Total trading value (B)

2 E C O KILLE 2			
GLOBAL MARKET	1D	YTD	YTD
DJI	29,950.44	1.60%	4.95%
S&P500	3,626.91	1.16%	12.26%
NASDAQ	11,924.13	0.80%	32.89%
VIX	22.45	-2.81%	
FTSE 100	6,421.29	1.66%	-14.86%
DAX	13,138.61	0.47%	-0.83%
CAC40	5,471.48	1.70%	-8.47%
Nikkei	25,906.93	2.05%	9.51%
Shanghai	3,346.97	1.11%	8.53%
Kospi	2,543.03	1.97%	15.71%
Hang Seng	26,381.67	0.86%	-7.27%
STI (Singapore)	2,748.00	1.35%	-14.74%
SET (Thailand)	1,351.06	0.34%	-15.44%
Crude oil (\$/barrel)	41.45	2.40%	-31.77%
Gold (\$/ounce)	1,887.85	-0.23%	24.39%
VIETNAM ECONOMY		1D (bps)	YTD (bps)

- At the end of 11/16 session, US stocks simultaneously gained after receiving new information about Covid-19 vaccine of Moderna, raising expectation for the recovery of the economy. The Dow Jones industrial average rose 470.63 points, or 1.6%, to close at 29,950.44 points. The Dow closed at a record high. The S&P 500 rose 1.2 percent to 3,626.91 points, reaching an all-time high. Nasdaq Composite rose 0.8% to 11,924.13 points.

- Vnibor 0.11% 0 -132 Deposit interest 12M 5.80% 0 -70 5 year-Gov. Bond 1.28% -3 -271 10 year-Gov. Bond 2.46% -4 -224 -0.06% USD/VND 23,255 0.11% **EUR/VND** 28,181 0.10% 5.94% CNY/VND 3,552 0.25% 4.59% **VIETNAM STOCK MARKET 1D YTD VN-INDFX** 950.79 -1.60% -1.06% **VN30** 915.97 -1.64% 4.20% 143.36 HNX -0.95% 39.85%
- On November 13, the Ministry of Finance announced that the balance of the Price Stabilization Fund (BOG) by the end of the third quarter of 2020 was VND10,049,261b. Total amount deducted from BOG Fund in the third quarter of 2020 is VND1,565,880b . Total use of BOG fund in the third quarter of 2020 is VND1,503,938b.
- Foreign investors' trade was quite negative as they net sold 402 billion dong on the whole market. The selling focused on Bluechips like HDB (-95.8 billion dong), CTG (-92.4 billion dong), MSN (-87.8 billion dong), VHM (-60 billion dong) ...

ETF & DERIVATIVES 1D **YTD** 13,800 6.98% 9.09% FUESSV50 E1VFVN30 15,350 3.02% 4.00% VN30F2106 -1.21% 918.0 VN30F2103 889.4 0.00% VN30F2012 920.0 -1.52% VN30F2011 916.9 -2.03%

64.85

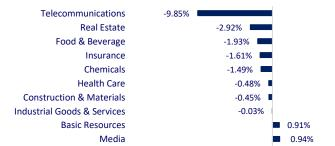
-402.49

11,455.60

0.23%

27.38%

CHANGE IN PRICE BY SECTOR





)	VNIN	DEX (12	2M)								
0	1 000										
5	1,000	~~	~~			~ -	~~		~		800
0	800		7	m			\ \ \ \ \ \ \ \ \ \ \ \ \ \ \ \ \ \ \	مسر			
.5	600		·	•		H					400
0.	400		ihhi					أريار			
•	200										
)	0										0
	1	/15 2/15	3/15	4/15	5/15	6/15	7/15	8/15	9/15	10/15 11/1	5

EVERT CALLITOLIC						
Ticker	Ex-right Date	Last register Date	Exercise Date	Type	Rate	Value
C32	11/17/2020	11/18/2020	12/10/2020	Cash		1,200
NHC	11/17/2020	11/18/2020	11/30/2020	Cash		1,000
SBA	11/17/2020	11/18/2020	11/30/2020	Cash		1,200
LHC	11/17/2020	11/18/2020	12/4/2020	Cash		1,500
MPY	11/18/2020	11/19/2020	12/25/2020	Cash		600
THW	11/18/2020	11/19/2020	12/8/2020	Cash		520
POW	11/18/2020	11/19/2020	12/10/2020	Cash		300

14.68%

227.30%

PINETREE SECURITIES CORPORATION

SELECTED NEWS

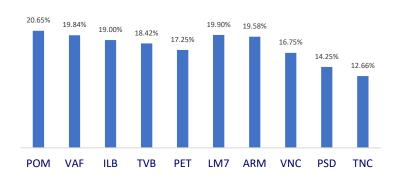
- Long Thanh airport will start construction in December
- Vietnam earned 4.14 billion USD from the UK market in the first 10 months of the year
- Ministry of Construction: There is no trend to reduce real estate prices
- Japan's GDP grew by 21.4% in the third quarter
- Southeast Asia-Pacific countries signed the world's largest trade agreement with a GDP scale of 26.2 trillion dollars.
- The Australian Stock Exchange stopped working due to market problems

	Close	1D	5D	Buying vol.	Selling vol.	Content
VCB	85,800	-1.27%	0.35%	1,746,370	2,385,850	- CTG: CTG wants to issue more than 1 billion shares and pay 29%
BID	39,900	-0.99%	1.66%	2,917,130	4,218,440	dividend. Accordingly, CTG will consult shareholders and the
CTG	31,900	-0.16%	3.07%	24,300,190	33,751,050	deadline to receive opinion forms is 5:00 pm November 23. It is
TCB	22,900	-0.43%	3.85%	42,094,510	50,647,010	expected that if the plan is approved, CTG chartered capital will
VPB	24,150	-1.43%	1.26%	15,345,050	15,481,380	reach VND 47,953 billion
MBB	19,050	-1.30%	4.38%	33,665,410	32,658,930	
HDB	25,200	-2.51%	-0.98%	9,199,410	10,061,980	
EIB	17,150	-0.29%	-0.87%	779,390	1,297,070	
STB	13,650	-1.80%	-0.36%	21,425,820	29,095,430	
NVL	61,300	-1.13%	-0.33%	1,895,220	2,540,400	- KDH: Hanoi Investments Holdings Limited Fund sold 100,000
TCH	18,100	-2.95%	-3.72%	5,770,370	8,111,470	shares of KDH on November 5. After the transaction, Dragon
KDH	24,300	-1.82%	-2.21%	3,401,710	3,745,200	Capital group also owns more than 89.4 million shares, the rate is
ROS	2,220	-0.89%	-1.33%	8,755,630	17,574,220	less than 16%.
GAS	72,500	-1.36%	1.54%	2,166,530	2,204,730	- Oil prices rose following Moderna's vaccine news. WTI oil futures
POW	9,800	-2.00%	-2.49%	10,027,980	14,320,490	price increased 1.21 USD, or 3%, to 41.34 USD/barrel
PLX	48,150	-1.33%	-0.72%	1,279,370	1,400,460	
VIC	102,000	-5.03%	-3.86%	2,956,780	3,341,700	- VIC and VHM continued to be the focus of net selling of foreign
VHM	76,600	-2.17%	-1.79%	5,865,780	7,549,310	investors yesterday with value of VND 60 billion and VND 52.1
VRE	26,850	-1.29%	2.87%	12,416,090	15,948,570	billion, respectively.
VNM	107,100	-0.28%	-1.56%	3,610,320	4,648,460	- SAB: Sabeco spends 1,282 billion in advance of the first dividend
SAB	181,800	-1.73%	-1.03%	298,890	443,120	of 2020 at the rate of 20%. The closing date of the list of
MSN	83,900	-6.88%	-12.24%	3,572,350	3,702,920	shareholders is December 1, 2020, the implementation period is
SBT	15,800	-2.17%	-0.63%	4,301,990	5,256,230	December 18, 2020
VJC	111,200	-1.33%	4.91%	937,250	1,038,480	- MWG: MWG's iPhone sales are expected to increase 30% in the
FPT	53,300	-0.93%	-0.19%	5,189,790	6,341,270	fourth quarter and make a big contribution to total revenue. The
MWG	109,700	-1.26%	3.78%	3,091,460	2,924,860	business has recorded 15,000 orders, of which 13,000 iPhone
PNJ	72,100	-2.30%	-2.57%	2,350,260	2,724,650	orders were deposited.
REE	43,700	-1.80%	3.92%	527,730	606,590	
SSI	17,700	-0.56%	1.14%	9,672,880	13,740,090	
HPG	32,250	0.94%	2.38%	44,596,680	42,668,610	
	0=,=00	0.0 .,0		.,,,,,,,,,,,,,,,,,,,,,,,,,,,,,,,,,,,,,,	,000,010	

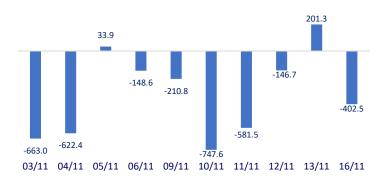
Top most traded tickers (Volume - in million)

40.80 25 54 20.07 19.07 15.23 12.29 10.84 FLC HPG TCB MBB HSG STB PVS NKG HAG CTG

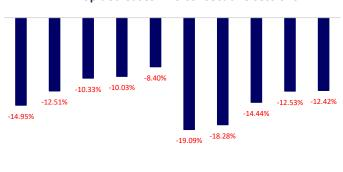
Top increases in 3 consecutive sessions



Foreign net flow 10 nearest sessions (Billion VND)



Top decreases in 3 consecutive sessions



DAT

TLD MSN

TCR

SDC VMS HBE

ICG

NGC