

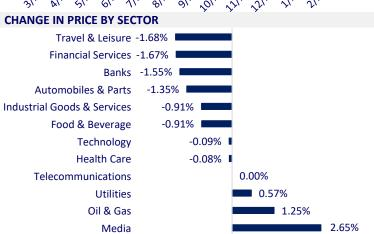
VIETNAM STOCK MARKET		1D	YTD
VN-INDEX	1,183.45	-0.92%	7.64%
VN30	1,186.98	-0.96%	12.15%
HNX	272.34	-0.91%	38.17%
UPCOM	81.14	-0.17%	9.90%
Net Foreign buy (B)	-273.64		
Total trading value (B)	19,051.02	-1.84%	11.06%

- Foreign investors continued to be net sellers but the pressure has decreased significantly, only remaining at nearly VND 273 billion on the whole market. Selling force focused on a few "familiar" names such as VNM (-187.5 billion), CTG (-76.6 billion), VCB (-31.8 billion) ...





9:00	10:00	11:00 13:00	14:00	15:00
ETF & DERIV	ATIVES		1D	YTD
E1VFVN30		19,950	-1.34%	6.12%
FUEMAV30		13,940	-1.34%	11.25%
FUESSV30		14,850	-1.00%	11.40%
FUESSV50		17,600	0.00%	11.39%
FUESSVFL		15,990	-1.66%	17.14%
FUEVFVND		20,120	-0.98%	16.98%
FUEVN100		15,430	-0.90%	10.61%
VN30F2109		0.00	-100.00%	
VN30F2106		1,185.80	-0.61%	
VN30F2105		1,185.50	-0.55%	
VN30F2104		1,184.50	-0.66%	



GLOBAL MARKET		1D	YTD
Nikkei	28,995.92	-1.31%	5.65%
Shanghai	3,411.51	-0.93%	-0.09%
Kospi	3,004.74	-1.01%	4.57%
Hang Seng	28,497.38	-1.34%	4.97%
STI (Singapore)	3,131.74	0.12%	9.15%
SET (Thái Lan)	1,564.25	-0.13%	7.93%
Crude oil (\$/barrel)	59.34	-3.90%	22.86%
Gold (\$/ounce)	1,738.50	0.35%	-8.68%

- Asian stocks fell by technology sector. In Japan, the Nikkei 225 decreased by 1.31%. The Chinese market fell from the beginning with the Shanghai Composite down 0.93% and the Shenzhen Component down 1,117%. Hong Kong's Hang Seng decreased by 1.34%.

VIETNAM ECONOMY		1D (bps)	YTD (bps)
Vnibor	0.27%	1	14
Deposit interest 12M	6.00%	20	20
5 year-Gov. Bond	1.39%	5	17
10 year-Gov. Bond	2.23%	6	20
USD/VND	23,175	0	-0.01%
EUR/VND	28,152	0	-3.27%
CNY/VND	3,613	0	1.12%

- Hanoi will start the construction of technical infrastructure for 43 industrial clusters that have had a decision to establish in the period of 2018-2020, Hanoi will also focus on reviewing the planning for development of industrial clusters in the city.

#### **EVENT CALENDER**

Ticker	Ex-right Date	Last register Date	Exercise Date	Туре	Rate	Value
EPH	3/24/2021	3/25/2021	4/12/2021	Cash		1,000
SFI	3/24/2021	3/25/2021	4/7/2021	Cash		1,000
VTC	3/25/2021	3/26/2021	4/27/2021	Cash		1,100
DP3	3/26/2021	3/29/2021	6/28/2021	Cash		8,000
TMW	3/26/2021	3/29/2021	5/5/2021	Cash		700
KCE	3/29/2021	3/30/2021	4/20/2021	Cash		500
VPD	3/30/2021	3/31/2021	4/20/2021	Cash		400
RDP	4/2/2021	4/5/2021		Stock	0.16	

#### **SELECTED NEWS**

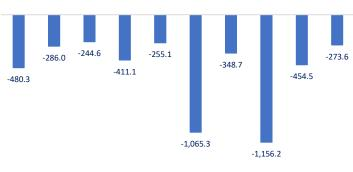
- Hanoi will start a series of industrial clusters
- The Prime Minister directed 55 public services to be provided soon on the National Public Service Portal
- Assign Thu Duc City to collect more than 8,300 billion VND
- Chairman Powell: The economy is far from fully recovering, the Fed will continue to support
- The US is able to launch a stimulus package worth 3,000 billion USD
- Australia may open its borders to people who have received the Covid-19 vaccine by 2022

	Close	1D	5D	Buying vol.	Selling vol.	Content
VCB	95,800	-1.24%	0.10%	1,767,700	1,907,000	- BID: BIDV plans to issue 207.3 million shares to pay dividends in 2019
BID	43,700	-2.13%	3.07%	7,296,400	7,866,700	(equivalent to 5.2%), issue 281.5 million shares to pay dividends in 2020
CTG	40,500	-1.46%	7.43%	23,262,100	27,532,500	(equivalent to 7 %). Expected time to pay stock dividend is in the third
ТСВ	40,450	-2.06%	1.51%	20,609,100	21,660,400	and fourth quarters. In early 2021, BIDV also spent more than 3,200
VPB	44,500	-0.89%	0.34%	5,940,500	5,935,300	billion dong to pay dividend in cash, at the rate of 8%.
MBB	28,350	-1.05%	-1.05%	27,052,500	26,913,600	
HDB	26,500	-1.67%	-1.12%	6,241,700	7,478,500	
ТРВ	28,300	-1.74%	-0.70%	6,775,300	8,579,000	
STB	18,800	-2.08%	-0.53%	40,208,400	46,143,400	
NVL	80,000	-0.99%	-1.11%	3,959,300	4,681,300	- NVL: Trade union of No Va registered to buy 800,000 NVL shares from
TCH	22,650	-2.37%	-4.03%	7,211,900	8,953,700	March 25, 2021-23 April 2021
KDH	31,400	-1.88%	0.48%	2,325,700	2,581,000	- KDH: Used more than 1,400 billion VND to increase the land fund in Phu $$
PDR	63,200	2.99%	3.61%	4,313,000	4,294,000	Huu and An Phu Ward, Thu Duc City
GAS	91,800	1.44%	1.66%	1,048,500	1,087,500	- Natural gas in this morning session continued to decline due to low
POW	13,300	-1.85%	-2.21%	22,049,900	35,305,700	demand and supply concerns in the market.
PLX	57,200	2.14%	-1.04%	3,225,600	2,909,100	
VIC	106,500	-0.75%	1.04%	1,776,200	1,773,300	- VIC: Transfers the entire 5G telecommunications equipment
VHM	98,700	-0.60%	-0.80%	2,160,800	2,282,100	manufacturing project to Viettel for free.
VRE	34,150	-1.30%	-1.87%	6,557,800	7,295,000	
VNM	100,200	-0.60%	-0.79%	8,102,700	6,865,300	- VNM: VNM ETF bought over 1.1 million VNM shares last week, helping
MSN	86,500	-1.82%	-1.70%	1,965,500	1,932,300	to increase the proportion of VNM in the fund to 7.9%
SBT	23,300	-0.85%	-1.69%	4,571,100	8,029,000	
BVH	131,000	-1.28%	-2.67%	566,800	555,400	- PNJ: According to the explanation of the consolidated financial
VJC	131,000	-1.28%	-2.67%	566,800	555,400	statements in 2020, PNJ's net revenue increased by 3%, the net profit
FPT	78,800	0.13%	-2.72%	3,868,900	4,594,700	decreased by 10.44% compared to the same period in 2019. However,
MWG	131,000	-0.68%	-1.65%	1,232,400	1,014,900	the net profit after tax exceeded 128.5% of the plan set at the beginning
PNJ	84,200	0.00%	0.84%	380,700	593,000	of the year.
REE	55,500	-1.77%	2.97%	753,100	1,444,200	
SSI	32,900	-1.50%	0.61%	16,556,900	17,229,100	
HPG	46,600	-0.32%	1.08%	23,327,800	26,104,600	

# Top most traded tickers (Volume - in million)

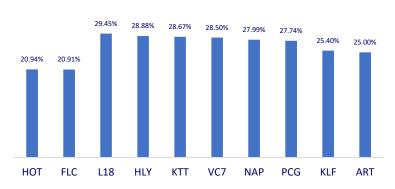


# Foreign net flow 10 nearest sessions (Billion VND)



10/03 11/03 12/03 15/03 16/03 17/03 18/03 19/03 22/03 23/03

## Top increases in 3 consecutive sessions



## Top decreases in 3 consecutive sessions

