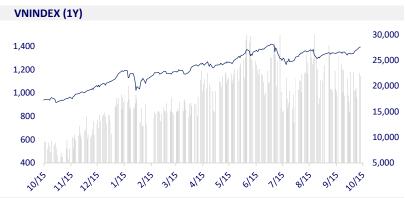


VIETNAM STOCK MARKET		1D	YTD
VN-INDEX	1,394.80	0.05%	26.86%
VN30	1,509.57	-0.05%	42.63%
HNX	375.68	0.36%	90.60%
UPCOM	98.81	0.01%	33.83%
Net Foreign buy (B)	-55.78		_
Total trading value (B)	27.028.70	-7.48%	57.57%

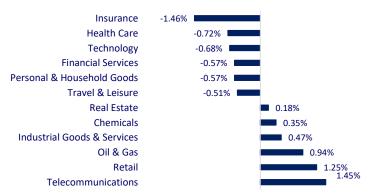
- Foreign investors net sold again 39 billion dong on HoSE in the session of 12/10. FMC was still the strongest net buying by foreign investors with 270 billion dong and most of them were through agreements.





E1VFVN30 25.450 0.20% 35.37% FUEMAV30 17,760 41.74% -0.22% 39.17% FUESSV30 18,510 3.93% FUESSV50 22,200 0.00% 40.51% **FUESSVFL** 20,570 50.70% -0.82% **FUEVFVND** 26,800 -0.59% 55.81% FUEVN100 18,870 -0.47% 35.27% VN30F2110 1,510.00 -0.23% VN30F2111 1,503.50 -0.36% VN30F2112 1,493.00 -0.78% VN30F2203 1,498.00 -0.21%

|--|



GLOBAL MARKET		1D	YTD
Nikkei	28,230.61	0.03%	2.87%
Shanghai	3,546.94	-1.25%	3.88%
Kospi	2,916.38	-1.35%	1.49%
Hang Seng	24,962.59	-0.05%	-8.05%
STI (Singapore)	3,112.05	-0.05%	8.46%
SET (Thái Lan)	1,641.20	0.48%	13.24%
Crude oil (\$/barrel)	80.67	0.80%	67.02%
Gold (\$/ounce)	1,760.75	0.29%	-7.51%

- Asian stocks are mixed, investors monitor oil price movements. In Japan, the Nikkei 225 gained 0.03%. The Chinese market fell with the Shanghai Composite down 1.25%. Hong Kong's Hang Seng fell 0.05%. South Korea's Kospi index fell 1.35%.

VIETNAM ECONOMY		1D (bps)	YTD (bps)
Vnibor	0.66%	-1	53
Deposit interest 12M	5.60%	0	-20
5 year-Gov. Bond	1.04%	-16	-18
10 year-Gov. Bond	2.03%	11	0
USD/VND	22,856	0	-1.39%
EUR/VND	26,748	0	-8.09%
CNY/VND	3,596	0	0.64%

- According to the report of the Ministry of Transport, the investment project to build the North-South Expressway in the East in the 2017-2020 period is 654 km long, divided into 11 component projects, including: eight public investment projects and three projects. investment projects in the form of public-private partnership (PPP). Site clearance work started from June 2019. As of September 2021, local authorities have completed site clearance and handed over 642.4/652.3 km (98.4%).

EVENT CALENDER

Ticker	Ex-right Date	Last register Date	Exercise Date	Type	Rate	Value
DBH	10/12/2021	10/13/2021	10/26/2021	Cash		500
VEA	10/12/2021	10/13/2021	11/15/2021	Cash		463
QLD	10/12/2021	10/13/2021	10/26/2021	Cash		252
NWT	10/12/2021	10/13/2021	11/1/2021	Cash		250
ICC	10/12/2021	10/13/2021	10/26/2021	Cash		1,000
GVR	10/13/2021	10/14/2021	10/28/2021	Cash		800
AAT	10/14/2021	10/15/2021	10/29/2021	Cash		1,000
AAT	10/14/2021	10/15/2021		Stock	Stock 12%	
NDN	10/14/2021	10/15/2021	10/29/2021	Cash		1,000
VMC	10/14/2021	10/15/2021	11/1/2021	Cash		500

SELECTED NEWS

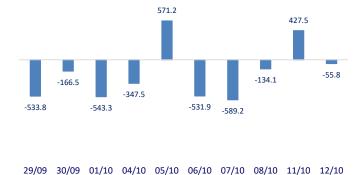
- Khanh Hoa proposes to pilot international visitors with 'vaccine passports' from next month
- Report to the Politburo on the establishment of a free trade zone in Hai Phong
- Report to the National Assembly on the implementation progress of the North-South Expressway in the East
- US: OPEC+ needs to do more to support economic recovery
- EU expands sanctions list against Russia
- WB: Debt of low-income countries will increase 12% to a record of 860 billion USD in 2020

	Close	1D	5D	Buying vol.	Selling vol.	Content
VCB	97,000	-0.51%	1.46%	1,151,300	1,592,000	- HDB: HDBank has just completed paying the dividend for 2020 in shares at the
BID	40,250	0.63%	2.42%	3,044,500	4,705,600	rate of 25%. Previously, on August 27, 2021, HDBank closed the list of
CTG	30,800	-0.65%	4.41%	18,318,500	23,909,400	shareholders entitled to receive dividends in shares in 2020 at the rate of 25%.
TCB	53,000	0.00%	7.94%	24,714,000	32,505,500	According to the approved profit distribution plan, HDBank issued 398.4m
VPB	36,700	-0.27%	5.52%	11,194,700	11,334,300	shares to pay dividends to shareholders. The source of capital for issuance is
MBB	28,750	-0.17%	4.93%	23,429,700	33,828,500	from accumulated undistributed profits according to the 2020 financial
HDB	25,550	-0.39%	4.29%	3,146,800	3,947,000	statements which have been audited and fully set aside funds in accordance
TPB	42,700	-0.93%	0.47%	2,926,700	5,907,000	with regulations. After completing the dividend payment, HDBank's charter
STB	26,600	0.38%	3.30%	23,451,500	24,822,000	capital is currently over VND20,073b.
ACB	32,600	0.00%	3.49%	7,446,800	8,977,500	-
NVL	103,000	-0.96%	-1.34%	2,811,300	5,155,300	- Nghe An province is looking for investors for an urban area project in Quynh
KDH	43,550	-0.23%	4.81%	4,053,700	3,559,500	Ba commune, Quynh Luu commune with a scale of 9.2 ha, total investment of
PDR	88,500	-0.34%	5.36%	4,846,900	4,902,400	nearly 700 billion VND.
GAS	112,000	-0.44%	2.75%	3,164,200	3,712,400	- GAS: in 9M2021, due to Covid-19 epidemic, customers' gas mobilization
POW	12,700	2.42%	-0.39%	46,070,700	42,452,400	decreased, especially gas mobilization for electricity by about 72% of the same
PLX	55,000	0.18%	2.04%	5,110,100	5,213,700	period last year.
VIC	92,900	1.09%	4.85%	4,221,400	4,935,100	- VRE was in the top of the stocks that were bought the most by foreign
VHM	80,900	-0.12%	1.89%	12,039,700	13,740,800	investors in today's session with a value of more than 81 billion dong
VRE	30,800	1.15%	8.26%	11,187,400	14,390,100	
VNM	90,400	0.44%	0.89%	7,588,100	8,002,500	- SAB: In the third quarter, net revenue and net profit are expected to be VND
MSN	145,500	-1.02%	3.05%	1,121,800	1,546,400	4,000 billion (down 50%) and VND 1,000 billion (down 30%) respectively due to
SAB	163,000	0.00%	1.56%	123,300	183,700	prolonged social distancing regulations.
BVH	132,500	0.00%	1.30%	993,300	1,103,700	- PNJ: has just approved a bank loan credit limit of VND1,260b to supplement
VJC	132,500	0.00%	1.30%	993,300	1,103,700	capital for business and guarantee activities. By the end of the second quarter,
FPT	99,000	-0.20%	4.87%	2,281,200	2,850,200	PNJ had no long-term debt, short-term debt of nearly 2,126b dong, an increase
MWG	132,100	2.01%	4.18%	3,404,900	4,046,400	of 15% compared to the beginning of the year. 92% of loans, equivalent to
PNJ	100,000	-1.96%	3.09%	543,100	946,600	more than 1,952b dong, are loans from banks such as Vietcombank (nearly 547
GVR	37,800	0.00%	0.80%	7,386,200	9,904,800	billion dong), BIDV (420 billion dong), VietinBank (more than 370 billion dong),
SSI	41,400	-1.19%	2.48%	12,660,000	16,596,100	SeABank (201 billion dong)
HPG	57,000	-0.35%	3.07%	31,930,200	35,559,600	

Top most traded tickers (Volume - in million)

Foreign net flow 10 nearest sessions (Billion VND)





Top increases in 3 consecutive sessions

Top decreases in 3 consecutive sessions

