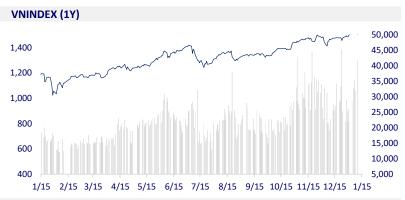


VIETNAM STOCK MARKET		1D	YTD
VN-INDEX	1,503.71	-1.62%	0.36%
VN30	1,514.70	-1.14%	-1.37%
HNX	482.89	-2.22%	1.88%
UPCOM	114.30	-1.12%	1.44%
Net Foreign buy (B)	-446.83		
Total trading value (B)	50,173.16	28.94%	61.47%

Session 10/1: Foreign investors continued to net sell 446 billion dong in the red market day. Foreign investors focused on net selling in stocks like CII, VRE, and NVL while recording a net buying in HPG, VHM or BCM.





ETF & DERIVATIVES 1D **YTD** F1VFVN30 25.580 -0.97% -1.04% FUEMAV30 17,890 -1.27% -1 11% FUESSV30 19,000 0.00% 6.68% FUESSV50 23,100 0.00% 0.87% **FUESSVFL** 21.660 -0.18% -3.65% **FUEVFVND** 27,550 -2.75% -1.78% FUEVN100 20,240 -1.03% -5.77% VN30F2206 1,516.20 -1.33% VN30F2203 1,517.00 -1.35% VN30F2202 1,516.80 -0.60% VN30F2201 1,513.10 -1.72%

CHANGE IN PRICE BY SECTOR



GLOBAL MARKET		1D	YTD
Nikkei	28,478.56	0.00%	-1.09%
Shanghai	3,593.52	0.39%	-1.27%
Kospi	2,926.72	-0.95%	-1.71%
Hang Seng	23,746.54	0.30%	1.49%
STI (Singapore)	3,227.05	0.68%	3.31%
SET (Thái Lan)	1,657.06	-0.03%	-0.03%
Crude oil (\$/barrel)	78.79	-0.14%	2.99%
Gold (\$/ounce)	1,800.55	0.34%	-1.11%

Investors monitor Covid-19 developments, Asian stocks mixed. Japanese market holiday. The Chinese market went up with Shanghai Composite up 0.39%, Shenzhen Component up 0.44%. Hong Kong's Hang Seng rose 0.3%. South Korea's Kospi index fell 0.95% and the Kosdaq fell 0.95%.

VIETNAM ECONOMY		1D (bps)	YTD (bps)
Vnibor	1.17%	-9	36
Deposit interest 12M	5.60%	0	0
5 year-Gov. Bond	1.17%	-2	16
10 year-Gov. Bond	1.87%	-4	-13
USD/VND	22,920	0	-0.09%
EUR/VND	26,168	0	-1.13%
CNY/VND	3,632	0	-0.71%

According to the leader of the Ministry of Industry and Trade, import and export activities reached a record of nearly 670b USD, up nearly 23% yoy, becoming a bright spot of the economy and putting Vietnam in the group of 20 leading economies on international trade; In which, exports had a spectacular breakthrough, increasing by over 19% (exceed by 15% compared to the plan), maintaining the trade surplus for the 6th consecutive year with a surplus of over 4 billion USD.

EVENT CALENDER

Ticker	Ex-right Date	Date Last register Date Exercise Dat		Type	Rate	Value	
VNM	1/10/2022	1/11/2022	1/25/2022	Cash		1,400	
DHA	1/10/2022	1/11/2022	1/21/02022	Cash		3,000	
GDT	1/10/2022	1/11/2022		Stock	10:1		
DHT	1/11/2022	1/12/2022	1/25/2022	Cash		1,400	
C32	1/13/2022	1/14/2022	1/26/02022	Cash		1,200	
BSP	1/13/2022	1/14/2022	1/27/02022	Cash		500	
EIC	1/14/2022	1/17/2022	1/27/02022	Cash		1,000	
ASM	1/14/2022	1/17/2022	Stock 10:3				
ВМР	1/14/2022	1/17/2022	2/10/2022 Cash			1,250	
EVG	1/17/2022	1/18/2022		Stock	20:1		

PINETREE SECURITIES CORPORATION

SELECTED NEWS

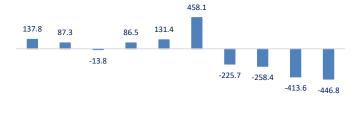
- Import and export reached a record of nearly 670 billion USD, up nearly 23% compared to 2020
- 'Shaking hands' with FDI enterprises to connect domestic production of components and accessories
- The Government strives to disburse 100% of public investment capital this year
- Asia grapples with new outbreak of Covid-19 due to Omicron variant
- Goldman Sachs: Fed may raise interest rates 4 times this year
- Sri Lanka wants China to relax its debt to save the economy

	Close	1D	5D	Buying vol.	Selling vol.	Content
VCB	79,500	-0.38%	0.89%	1,669,300	2,088,100	VCB: the bank's leaders said that the total assets by the end of 2021 will be at
BID	38,850	-0.89%	4.72%	5,012,700	5,896,900	VND 1.7 million billion, up 6.6% compared to the end of 2020. Mobilizing
CTG	33,300	0.30%	-1.77%	14,187,800	13,242,700	capital is suitable for use needs. Credit balance reached more than 963,000
TCB	48,650	-1.62%	-2.70%	11,719,700	13,530,600	billion, up nearly 15%. Credit quality was controlled, group 2 debt accounted
VPB	34,400	-0.58%	-3.91%	17,314,900	18,466,600	for 0.34%, bad debt ratio 0.63% and was fully set up according to Circular 03.
MBB	28,100	-1.75%	-2.77%	12,916,200	16,061,800	Off-balance sheet debt recovery reached 2,900 billion dong, up 20% compared
HDB	29,600	-2.31%	-4.05%	8,511,100	8,616,700	to last year.
TPB	40,450	-1.34%	-1.46%	5,572,200	8,068,900	
STB	31,600	-1.10%	0.32%	46,981,500	45,399,600	
ACB	33,000	-0.90%	-4.35%	8,062,800	7,935,900	
NVL	83,900	-2.89%	-7.80%	5,168,800	6,252,100	NVL: Adjust the price and conversion rate of international bonds to 103,000
KDH	54,100	-4.42%	6.08%	4,363,600	5,214,800	VND/share and the conversion rate to 44,683 shares/bonds.
PDR	93,500	0.54%	-1.79%	4,105,100	3,923,600	
GAS	102,000	-5.12%	6.03%	1,370,500	1,883,400	Gas prices today, natural gas prices in the first session of this week continued
POW	18,750	-6.95%	7.14%	44,300,500	61,852,400	to increase by more than 5% after the increase at the end of last week thanks
PLX	55,000	-2.31%	2.04%	2,262,400	2,941,400	to a decrease in US inventories.
VIC	102,300	0.10%	7.57%	4,461,100	5,595,100	VinFast launched a range of electric vehicles that cover all 5 segments A-B-C-D-
VHM	85,400	0.00%	4.15%	14,909,600	18,519,300	E, namely VF5, VF6, VF7, VF8 and VF9, all SUVs. The starting price of the VF 8 is
VRE	35,000	0.72%	16.28%	18,756,100	20,169,900	\$41,000 in the US.
VNM	83,700	-0.12%	-1.51%	3,091,300	4,445,600	VNM: one of the top net sellers of foreign investors in today's session with a
MSN	153,000	-0.65%	-10.53%	785,300	756,100	value of 35 billion dong.
SAB	152,000	-0.78%	1.97%	311,000	329,200	
BVH	123,800	0.00%	-3.51%	767,900	879,000	HPG: announced sales volume of steel products reached 799,000 tons in
VJC	123,800	0.00%	-3.51%	767,900	879,000	December 2021, up 14% over the same period and slightly up 4% over the
FPT	92,000	-1.50%	-1.08%	2,559,200	2,975,100	previous month. In which, finished construction steel is 353,000 tons, up 10%.
MWG	133,000	-1.85%	-2.13%	1,131,100	1,743,300	Particularly, construction steel exports continued to achieve high output with
PNJ	93,200	-0.75%	-3.12%	879,300	774,900	nearly 94,000 tons, up 59% over the same period.
GVR	37,700	-2.08%	2.03%	6,768,300	9,919,700	
SSI	49,550	-3.97%	-4.34%	25,288,800	29,932,900	
HPG	45,650	-0.33%	-1.62%	26,903,700	31,044,900	

Top most traded tickers (Volume - in million)

Foreign net flow 10 nearest sessions (Billion VND)

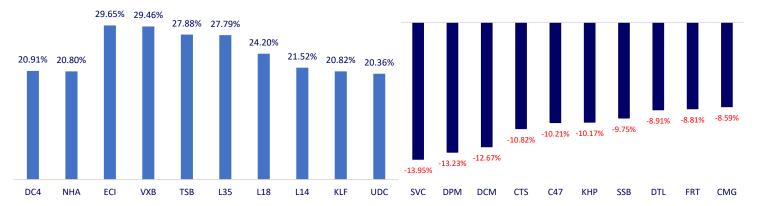




27/12 28/12 29/12 30/12 31/12 04/01 05/01 06/01 07/01 10/01

Top increases in 3 consecutive sessions

Top decreases in 3 consecutive sessions



PINETREE SECURITIES CORPORATION