Øinetree

1510

1500

1490

1480

1470

1460

9:00

F1VFVN30

FUEMAV30

FUESSV30

FUESSV50

FUESSVFL

FUEVFVND

FUEVN100

VN30F2209

VN30F2206

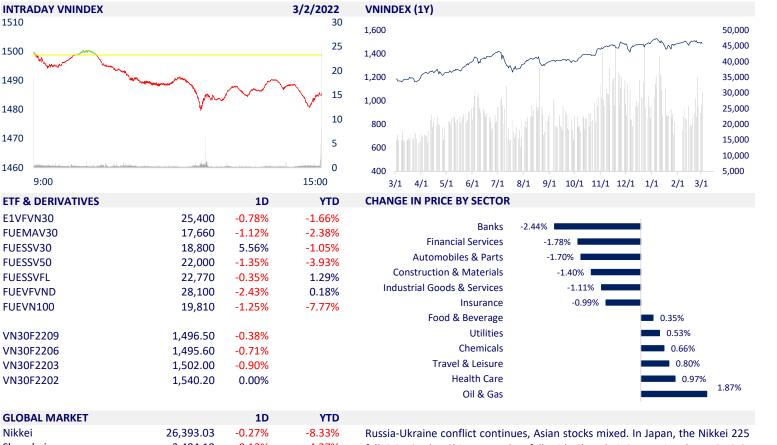
VN30F2203

VN30F2202

MARKET BRIEF 3/2/2022

VIETNAM STOCK MARKET		1D	YTD
VN-INDEX	1,485.52	-0.88%	-0.85%
VN30	1,498.61	-1.42%	-2.42%
HNX	442.25	-0.30%	-6.70%
UPCOM	111.80	-0.52%	-0.78%
Net Foreign buy (B)	-1,161.87		
Total trading value (B)	35,657.80	13.48%	14.76%
INTRADAY VNINDEX			3/2/2022

Foreign investors had the strongest net selling session since the beginning of the year with a value of nearly 1,162 billion dong. Bank shares HDB and steel industry HPG today were the two stocks under the strongest net selling pressure of foreign investors net selling with value of 154 and 131 billion dong. Following the list of net sellers are CTG (105 billion dong), KBC (77 billion dong) VIC (67 hillion dong)



Nikkei	26,393.03	-0.27%	-8.33%	
Shanghai	3,484.19	-0.13%	-4.27%	
Kospi	2,703.52	0.16%	-9.21%	
Hang Seng	22,343.92	-1.20%	-4.50%	
STI (Singapore)	3,244.40	-1.04%	3.86%	
SET (Thái Lan)	1,689.81	-0.26%	1.94%	
Crude oil (\$/barrel)	107.93	0.24%	41.08%	
Gold (\$/ounce)	1,926.80	-0.60%	5.82%	
VIETNAM ECONOMY		1D (bps)	YTD (bps)	
VIETNAM ECONOMY Vnibor	2.54%	1D (bps) -2	YTD (bps) 173	
	2.54% 5.60%			
Vnibor		-2	173	
Vnibor Deposit interest 12M	5.60%	-2 0	173 0	
Vnibor Deposit interest 12M 5 year-Gov. Bond	5.60% 1.57%	-2 0 0	173 0 56	
Vnibor Deposit interest 12M 5 year-Gov. Bond 10 year-Gov. Bond	5.60% 1.57% 2.23%	-2 0 0 1	173 0 56 23	

fell 0.27%. The Chinese market fell with Shanghai Composite down 0.13%, Shenzhen Component down 1.05%. Hong Kong's Hang Seng fell 1.2%. South Korea's Kospi index rose 0.16%.

According to the socio-economic report just released by the General Statistics Office, the total retail sales of consumer goods and services in February stood at VND 421,800 billion, down 7.1% from the previous month but up 3. 1% over the same period last year. In the first 2 months of the year, the total retail sales of consumer goods and services was more than VND 876,000 billion, up 1.7% over the same period last year.

EVENT CALENDER

Ticker	Ex-right Date	Last register Date	Exercise Date	Туре	Rate	Value
IDV	3/2/2022	3/3/2022		Stock	10:2	
DAD	3/2/2022	3/3/2022	3/28/2022	Cash		1,500
SAB	3/2/2022	3/3/2022	3/23/2022	Cash		1,500
SGD	3/4/2022	3/7/2022	3/21/2022	Cash		1,000
HEV	3/7/2022	3/8/2022	3/31/2022	Cash		1,400
PNJ	3/7/2022	3/8/2022	4/7/2022	Cash		600
GTN	3/8/2022	3/9/2022		Stock	16:10	
ADC	3/14/2022	3/15/2022	4/25/2022	Cash		1,400
PDN	3/17/2022	3/18/2022	4/6/2022	Cash		1,500
PINETREE SECURITIES CORPORATION 1						

SELECTED NEWS

SBV net withdrew more than 14,000 billion dong last week

Vietnam is the most important destination for German and EU investors

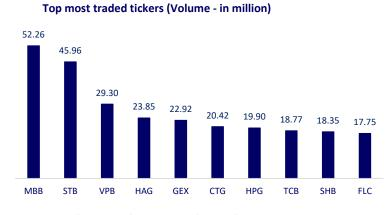
Retail sales of consumer goods and services in February decreased by 7.1%

IEA member states agree to release 60 million barrels of oil

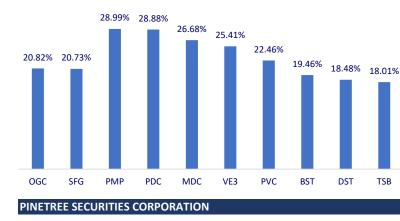
Russia's largest banks were blown away by nearly 80% of their capitalization

World Bank and IMF pledge financial support to Ukraine

	Close	1D	5D	Buying vol.	Selling vol.	Content
VCB	85,000	0.00%	-2.19%	2,551,700	2,508,900	BID: BIDV's bad debt ratio by the end of 2021 has reached the lowest level in
BID	42,450	-3.74%	-6.91%	4,947,700	5,028,300	10 years, at 0.98%. Previously, during the period 2012 - 2020, the bad debt
CTG	32,000	-3.90%	-8.18%	29,019,500	31,191,200	ratio on the balance sheet of this bank fluctuated between 1.61% - 2.92%; if
тсв	49,200	-2.19%	-4.84%	26,399,800	25,160,900	including bad debt not yet provisioned at VAMC, the range is 1.76% - 5%.
VPB	36,500	-3.31%	1.67%	39,533,600	42,952,200	Notably, the bad debt coverage ratio jumped to 219%, putting BIDV in the top
MBB	32,500	-4.41%	-5.39%	79,137,000	77,355,200	3 banks with the highest consolidated bad debt coverage ratio in the system.
HDB	27,350	-4.20%	-7.76%	18,748,200	20,923,100	
ТРВ	41,450	-3.15%	-2.70%	12,411,000	17,069,000	
STB	31,250	-4.29%	-6.99%	68,803,200	69,034,000	
ACB	32,900	-2.81%	-4.91%	18,829,400	19,563,800	
NVL	76,400	1.33%	-1.29%	5,841,700	6,184,400	KDH: offering a maximum of 2,000 billion dong of bonds to the public. This is a
KDH	53,700	-0.74%	-0.74%	1,890,200	2,357,800	non-convertible, warrantless and unsecured type. The bond has a term of 36
PDR	87,200	3.20%	-3.11%	6,499,700	6,005,900	months.
GAS	119,200	1.27%	1.88%	2,085,600	3,200,400	PLX: As of 3pm on March 1, the Petrolimex Petroleum Price Stabilization Fund
POW	17,450	0.00%	-3.86%	29,857,600	33,586,000	continued to be negative 158 billion VND compared to the previous price
PLX	61,500	0.33%	-1.60%	8,641,200	11,858,000	adjustment (February 21).
VIC	78,900	-0.38%	-4.36%	4,130,000	4,675,200	VIC: VinFast has just signed an agreement with LeasePlan (a Dutch company)
VHM	77,500	-0.64%	-2.39%	5,547,300	6,854,800	to provide car rental services, aiming to expand the market in Europe.
VRE	32,800	-2.09%	-6.02%	12,401,100	11,473,900	
VNM	78,500	-0.88%	-1.88%	3,089,300	3,680,300	MSN: MEATLife grew strongly in revenue and quickly contributed to 20% of the
MSN	157,000	0.32%	-0.13%	1,113,300	1,371,500	total number of Masan, while in 2020 it only accounts for about 3%.
SAB	169,000	1.50%	0.42%	121,000	145,600	
BVH	145,000	2.91%	-2.16%	1,429,200	1,396,500	HPG: sales volume of construction steel in February reached 450,000 tons, 2.3
VJC	145,000	2.91%	-2.16%	1,429,200	1,396,500	times higher than the same period in 2021 and up 17% compared to January
FPT	93,100	-0.32%	0.11%	1,629,000	2,092,700	2022. In which, the export of construction steel reached 60,000 tons, nearly 2
MWG	134,500	-1.10%	-2.39%	2,460,600	2,492,900	times higher than the same period last year. The enterprise said it had
PNJ	103,400	-1.52%	-5.66%	1,874,200	2,338,500	received orders to export construction steel until May with 720,000 tons.
GVR	35,400	-0.84%	3.36%	4,870,400	6,684,000	
SSI	44,800	-2.61%	-1.10%	21,662,400	22,317,000	
HPG	46,900	0.00%	0.43%	32,493,700	41,909,400	











Top decreases in 3 consecutive sessions

