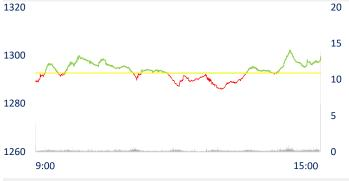


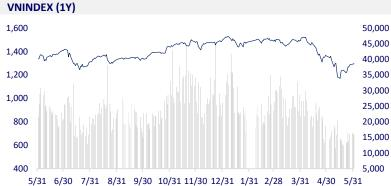
**INTRADAY VNINDEX** 

VIETNAM STOCK MARKET		1D	YTD
VN-INDEX	1,299.52	0.53%	-13.27%
VN30	1,335.49	0.22%	-13.04%
HNX	315.37	-0.12%	-33.46%
UPCOM	95.10	-0.37%	-15.60%
Net Foreign buy (B)	656.31		
Total trading value (B)	18.874.79	-3.07%	-39.25%

6/1/2022

The stock market continued to go down in May, domestic investors sold a net 3,200 billion dong. Market liquidity decreased sharply compared to April. Total average trading value reached 17,773 billion dong, down 32.4%, of which, average matched value reached 16,174 billion dong/session, down 33%.





ETF & DERIVATIVES		1D	YTD
E1VFVN30	22,650	1.57%	-12.31%
FUEMAV30	15,740	0.32%	-12.99%
FUESSV30	16,720	-6.12%	-12.00%
FUESSV50	20,000	0.00%	-12.66%
FUESSVFL	17,820	-1.00%	-20.73%
FUEVFVND	28,350	1.25%	1.07%
FUEVN100	17,010	-1.10%	-20.81%
VN30F2212	1,320.40	0.03%	
VN30F2209	1,323.90	0.69%	
VN30F2207	1,326.00	0.61%	
VN30F2206	1,326.00	0.42%	



GLOBAL MARKET		1D	YTD
Nikkei	27,457.89	-0.01%	-4.63%
Shanghai	3,182.16	-0.13%	-12.57%
Kospi	2,685.90	0.00%	-9.80%
Hang Seng	21,294.94	-0.49%	-8.99%
STI (Singapore)	3,244.00	0.36%	3.85%
SET (Thái Lan)	1,660.01	-0.20%	0.14%
Crude oil (\$/barrel)	116.19	0.68%	51.88%
Gold (\$/ounce)	1,832.00	-0.28%	0.62%

Asian stocks mostly in the session 1/6. China's manufacturing sector continues to show signs of improvement. In China, the Shanghai Composite Index fell 0.13% to 3,182.16 points. The Hang Seng Index (Hong Kong) fell 0.49%. In Japan, the Nikkei 225 index fell 0.01% to 27,457.89 points. The Korean stock market is closed for a holiday.

Gold (\$/ounce)	1,832.00	-0.28%	0.62%
VIETNAM ECONOMY		1D (bps)	YTD (bps)
Vnibor	0.33%	-5	-48
Deposit interest 12M	5.60%	0	0
5 year-Gov. Bond	2.54%	1	153
10 year-Gov. Bond	3.06%	-3	106
USD/VND	23,420	0	2.09%
EUR/VND	25,308	0	-4.38%
CNY/VND	3,540	0	-3.23%

After reaching a record of over \$1.1 billion in April 2022 with a growth rate of over 50%, entering May 2022, seafood exports could not maintain the hot growth rate, but still hit the \$1 billion mark, which is high. 27% more than the same period in 2021.

F۱	/FN	UT.	CAI	ΙFΝ	IDER
_ \	, _,	• •	$\sim$		LLIN

Ticker	Ex-right Date	Last register Date	Exercise Date	Туре	Rate	Value
TC6	6/1/2022	6/2/2022	6/22/2022	Cash		450
PLC	6/1/2022	6/2/2022	6/17/2022	Cash		1,500
VTO	6/1/2022	6/2/2022	6/22/2022	Cash		800
DRC	6/1/2022	6/2/2022	6/16/2022	Cash		1,200
SAV	6/2/2022	6/3/2022	6/3/2022		100:15	
SAV	6/2/2022	6/3/2022	6/10/2022	Cash		500
ACB	6/2/2022	6/3/2022		Stock	100:25	
VCS	6/2/2022	6/3/2022	6/15/2022 Cash		3,000	
PVG	6/2/2022 6/3/2022		6/28/2022	Cash		300

PINETREE SECURITIES CORPORATION

## **SELECTED NEWS**

Seafood exports in May cooled down, still touching the USD 1 billion mark

Banks have not been granted more room yet, credit growth has started to cool down

There is a target to expect Vietnam's GDP to increase by 8% this year

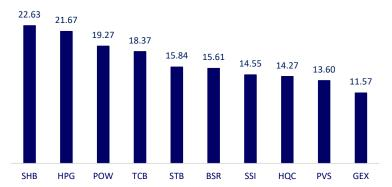
Euro zone inflation hits record high in May

China lost nearly 900 billion USD in budget revenue due to the pandemic

Russia's oil exports still amazingly recover despite the sanctions

rassia s on t	exports still all	azingiy recov	er despite ti	ic salictions		
	Close	1D	5D	Buying vol.	Selling vol.	Content
VCB	80,500	2.03%	4.55%	1,156,600	2,012,700	At Vietcombank, credit growth as of April 29 was 8.8%, almost full 10% of the
BID	35,150	-0.42%	0.72%	1,894,300	2,356,000	room allocated by the State Bank since the beginning of the year. MB's credit
CTG	27,750	-0.54%	3.16%	9,441,700	8,070,300	growth reached more than 14.3% after the first three months of the year, much
TCB	36,850	-0.81%	0.96%	6,345,100	7,043,000	higher than the 8.6% growth in the same period last year. HDBank's loan
VPB	30,850	-0.48%	-2.06%	17,560,200	17,152,400	growth more than doubled. Eximbank, Sacombank, TPBank, VPBank or SHB are
MBB	27,600	-0.54%	-1.60%	9,081,200	9,307,000	also in the same situation.
HDB	26,150	0.19%	1.95%	3,359,500	5,663,800	
TPB	32,000	-1.08%	0.31%	2,831,900	3,953,100	
STB	22,250	-0.45%	-2.20%	30,655,300	26,095,100	
ACB	31,100	-1.43%	3.67%	4,905,400	8,167,000	
NVL	78,000	0.00%	-1.14%	3,089,400	3,541,200	PDR: From 2019-2021, PDR's pre-tax profit continuously increased from VND
KDH	42,000	-0.12%	2.69%	1,251,200	1,725,100	1,105b (2019) and reached VND 2,344b (2021). In 2022, PDR asserts that pre-
PDR	54,500	-0.55%	3.22%	2,636,800	2,983,000	tax profit will increase to VND3,635b.
GAS	121,000	2.80%	11.62%	2,507,900	3,090,000	PLX: Visa-Petrolimex officially implemented Visa contactless card payment at
POW	13,950	2.95%	4.10%	48,121,900	43,467,100	petrol stations owned by Petrolimex nationwide.
PLX	44,500	1.14%	7.49%	1,993,900	2,604,700	
VIC	79,300	0.63%	2.06%	2,381,500	3,034,700	VIC: Recently, Vingroup has adjusted its orientation and identified three main
VHM	70,300	1.01%	6.56%	5,868,300	7,096,600	areas of activity, namely Industrial Technology, Trade and Service and Social
VRE	30,050	-0.33%	2.04%	3,369,100	5,702,400	Volunteering.
VNM	71,900	0.28%	0.00%	2,121,000	2,890,500	VNM: Vinamilk and Moc Chau Milk have spent more than 2 years researching
MSN	115,000	2.31%	4.07%	1,631,700	1,795,300	and forming a project called "Moc Chau Milk Paradise Complex" with a total
SAB	153,100	-0.26%	-0.58%	552,700	582,700	investment of up to 3,150 billion VND.
BVH	131,300	0.31%	4.46%	850,000	811,400	MWG: Announced that June 8 is the last registration date to close the list of
VJC	131,300	0.31%	4.46%	850,000	811,400	shareholders paying cash dividend at the rate of 10%. Accordingly, the
FPT	111,800	1.73%	6.48%	4,082,300	4,782,800	expected payment date is June 17. With more than 732 million shares
MWG	145,500	0.41%	4.68%	2,212,500	1,926,500	outstanding, the company is expected to spend 732 billion dong to pay the
PNJ	117,300	2.09%	1.65%	2,275,900	1,643,800	above dividend. In addition to cash, the 2021 dividend will include 100% in
GVR	25,150	-0.20%	-0.79%	2,527,800	2,253,400	shares. MWG will issue an additional 732 million shares to pay dividends,
SSI	29,550	-0.34%	2.60%	29,342,100	25,771,700	raising the company's charter capital to VND14,640 billion.
HPG	34,350	-1.01%	-0.29%	37,352,600	37,034,500	

## Top most traded tickers (Volume - in million)



## Foreign net flow 10 nearest sessions (Billion VND)



Top increases in 3 consecutive sessions



PINETREE SECURITIES CORPORATION