

VN30F2211

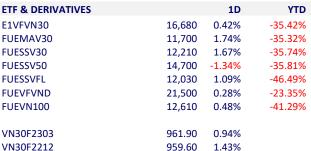
VN30F2210

VIETNAM STOCK MARKET		1D	YTD
VN-INDEX	993.36	-0.44%	-33.70%
VN30	990.41	-0.11%	-35.51%
HNX	205.95	-1.00%	-56.55%
UPCOM	75.85	-0.52%	-32.69%
Net Foreign buy (B)	-38.89		
Total trading value (B)	8,929.25	-36.66%	-71.26%

At the end of the session, VN-Index dropped 4.34 points, to 993.36. HNX-Index dropped 2 points to nearly 206 points. Real estate is still the group that has the most negative impact on the market due to the poor performance of VIC, VHM, and VRE today. Besides, many large-cap stocks such as VGC, HPG, and SAB also contributed to the market decline.







962.90

967.50

0.83%

0.68%



GLOBAL MARKET		1D	YTD
Nikkei	27,431.84	0.67%	-4.72%
Shanghai	2,999.50	0.78%	-17.59%
Kospi	2,249.56	0.65%	-24.45%
Hang Seng	15,317.67	1.00%	-34.53%
STI (Singapore)	3,008.38	0.81%	-3.69%
SET (Thái Lan)	1,596.46	-0.26%	-3.69%
Brent oil (\$/barrel)	92.02	1.37%	20.29%
Gold (\$/ounce)	1,673.45	1.16%	-8.09%

At the end of the session, Asian markets mostly gained. Nikkei 225 (Japan), Shanghai Composite (China), Kospi (Korea) all rose in the range of 0.6-0.7%. In particular, Hang Seng (Hong Kong) increased by 1%, to 15,317.67 points.

Insurance

0.8%

(1)	,		
VIETNAM ECONOMY		1D (bps)	YTD (bps)
Vnibor	5.46%	0	465
Deposit interest 12M	6.60%	0	100
5 year-Gov. Bond	4.76%	-1	375
10 year-Gov. Bond	4.76%	-3	276
USD/VND	24,883	-0.02%	8.47%
EUR/VND	25,636	0.62%	-3.14%
CNY/VND	3,530	1.18%	-3.50%

On October 26, the SBV announced the central exchange rate at 23,698 VND/USD, down 5 VND compared to yesterday. This is the first downward correction after 13 consecutive increases of the central exchange rate with a total increase of 286 VND. Banks simultaneously lowered the selling price of USD in the morning, however, some banks still listed the exchange rate on the ceiling.

EVENT CALENDER						
Ticker	Ex-right Date	Last register Date	Exercise Date	Туре	Rate	Value
AVC	10/26/2022	10/27/2022	11/7/2022	Cash		3,000
ВМР	10/26/2022	10/27/2022	12/1/2022	Cash		3,100
HTN	10/27/2022	10/28/2022	11/25/2022	Cash		1,200
PCT	10/27/2022	10/28/2022		Stock	100:20	
SAM	10/27/2022	10/28/2022		Stock	100:4	
VEA	10/28/2022	10/31/2022	11/30/2022	Cash		4,494
PNJ	10/28/2022	10/31/2022	11/22/2022	Cash		800
CAV	10/31/2022	11/1/2022	11/16/2022	Cash		2,000

PINETREE SECURITIES CORPORATION

## **SELECTED NEWS**

Black-market USD price continued to increase strongly, to 25,450 VND;

Hai Phong: Considering 50% reduction of seaport infrastructure fees for domestic products;

The State Bank net injected nearly 28 trillion VND after raising the operating interest rate;

Singapore: Inflation nears 14-year peak;

Energy crisis causes 25% of German companies to cut jobs;

EU seeks mechanism to seize Russia's frozen assets.

	Close	1D	5D	Buying vol.	Selling vol.	Content
VCB	70,000	0.14%	3.09%	947,713	1,019,540	TCB: The data released at the business results update for the first 9 months of
BID	31,700	1.28%	-3.94%	1,326,603	1,876,465	Vietnam Technological and Commercial Joint Stock Bank (Techcombank) shows
CTG	22,400	-0.22%	-3.45%	6,479,891	8,194,708	that the bank's CASA ratio in the third quarter continued to decrease by 1%
TCB	21,400	0.47%	-15.08%	6,238,245	5,912,546	compared to the previous quarter, down to 46.5%. Explaining this, the CFO said
VPB	15,550	0.65%	-2.51%	11,580,032	17,578,368	that the whole market has insufficient liquidity, leading to the increase of
MBB	16,400	0.00%	-6.29%	12,978,219	12,754,590	deposits and decrease in CASA. The bank's deposit expenses inevitably increased
HDB	15,950	-0.31%	-4.49%	1,781,437	2,024,470	from 2.1% to 2.4% in the third quarter.
TPB	20,000	-0.74%	-2.68%	2,326,421	3,284,981	
STB	15,000	0.67%	-13.29%	16,387,193	18,179,191	
VIB	19,050	-1.04%	-6.62%	1,906,897	2,297,481	
ACB	20,650	1.23%	-2.13%	5,007,922	4,295,461	
NVL	74,500	-0.67%	-0.67%	1,877,566	1,491,438	PDR: At the end of the third quarter of 2022, Phat Dat recorded a revenue of
KDH	21,700	3.33%	-16.05%	4,630,423	5,063,386	VND1,260 billion, bringing a 9-month pre-tax income of VND1,790 billion, up 28%
PDR	45,500	-2.57%	-8.08%	1,005,906	1,164,168	over the same period in 2021.
GAS	108,000	0.75%	-1.01%	452,674	437,755	GAS: For the first time since May 2018, PV GAS surpassed Vinhomes, reaching
POW	10,000	0.30%	-9.09%	12,702,453	10,462,745	the top 3 by capitalization of the entire stock market.
PLX	27,750	-0.89%	-16.54%	1,484,844	1,207,041	
VIC	54,800	-2.32%	-6.32%	1,563,760	2,254,876	VIC: VINIF announced to sponsor nearly VND90 billion for 19 Science and
VHM	43,500	-2.47%	-13.00%	5,436,939	5,883,814	Technology projects and 5 Culture - History projects with practical value to
VRE	22,200	-3.48%	-11.90%	1,073,611	1,863,846	contribute to the country development.
VNM	76,000	0.00%	-0.78%	1,422,449	1,695,166	MSN: Masan has just announced a resolution approving the plan to issue 2
MSN	78,000	4.00%	-2.50%	1,808,950	1,581,441	batchs of corporate bonds with a total value of VND4,000 billion for professional
SAB	186,100	-0.91%	-2.51%	265,521	269,572	securities investors.
BVH	51,200	2.40%	0.00%	1,115,743	1,151,139	FPT: FPT has just reported a change in ownership of the foreign investors who are
VJC	107,500	-0.46%	-1.47%	199,529	296,011	major shareholders. Accordingly, since the beginning of October, Dragon Capital
FPT	73,800	0.82%	-2.25%	1,684,947	1,516,957	has net sold more than 1 million FPT shares, thereby reducing its ownership rate
MWG	51,900	-0.19%	-12.03%	2,592,697	3,335,808	to 4.96% and is no longer a major shareholder of FPT since October 25.
GVR	13,500	1.50%	-18.43%	3,367,875	2,825,450	
SSI	14,850	-1.33%	-15.86%	20,790,998	22,716,571	
HPG	16,900	-1.17%	-8.15%	20,944,708	26,395,764	

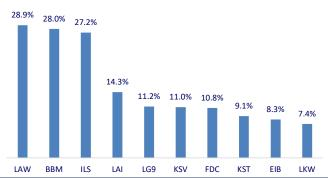
## Top highest total traded value stocks (Billion VND)



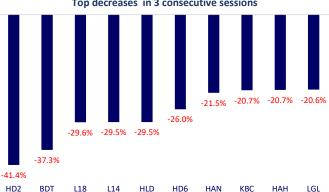
## Foreign net flow 10 nearest sessions (Billion VND)



## Top increases in 3 consecutive sessions



Top decreases in 3 consecutive sessions



PINETREE SECURITIES CORPORATION